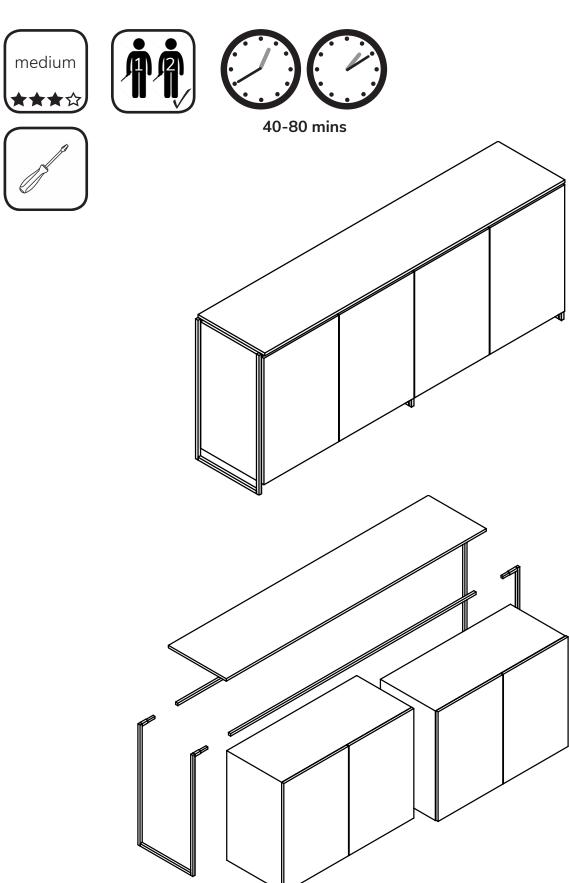
Federico

Sideboard



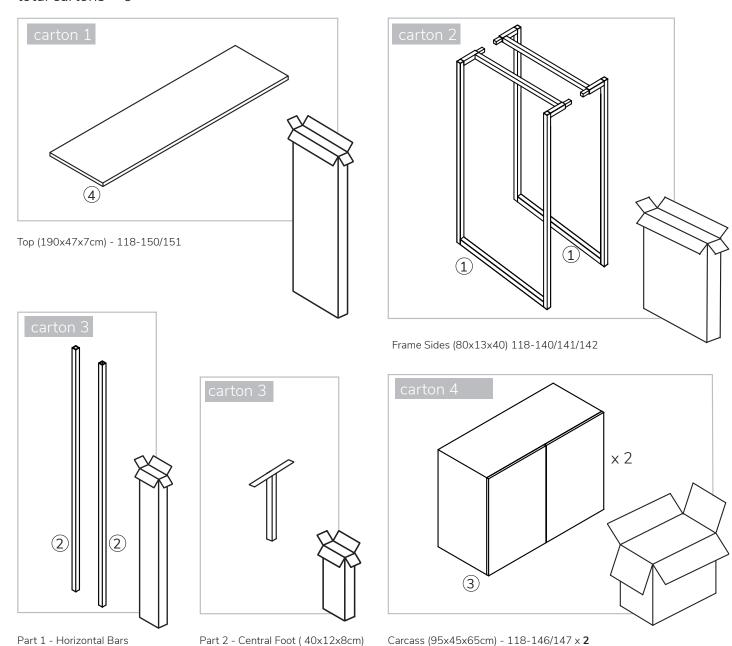
Model numbers 118-602/603/604/605/606/607

W1830 H740 D400



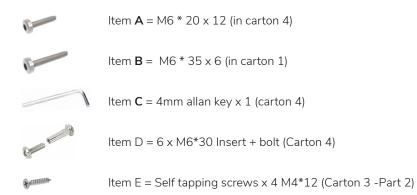
items

total cartons = 6

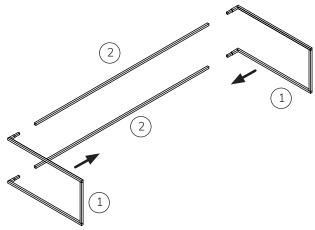


hardware

(166x08x04cm)118-152/153/154

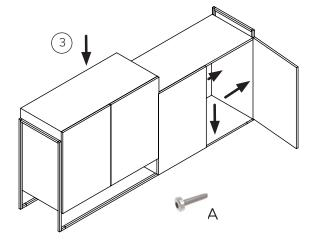


assembly stage 1



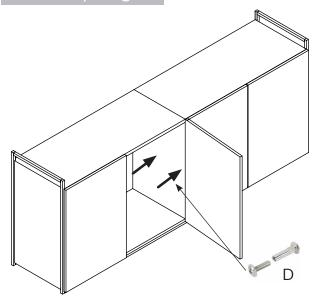
slide frame sides onto cross rails - no fixing required.

assembly stage 2



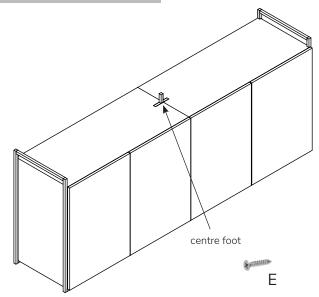
with the frame upside down, place the Carcasses (carton 4) into the frame side by side and fixed from the sides with Item A.

assembly stage 3



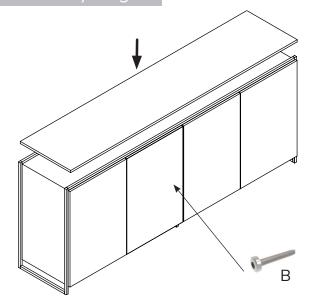
fix the 2 x carcasses together from inside with item $\ensuremath{\mathsf{D}}$

assembly stage 4



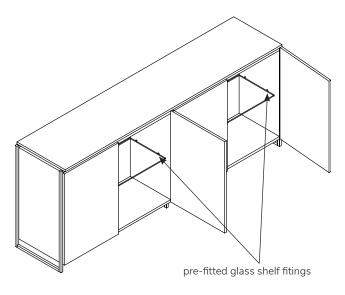
fix the centre foot to the underside of the carcasses with item $\ensuremath{\mathsf{E}}$

assembly stage 5

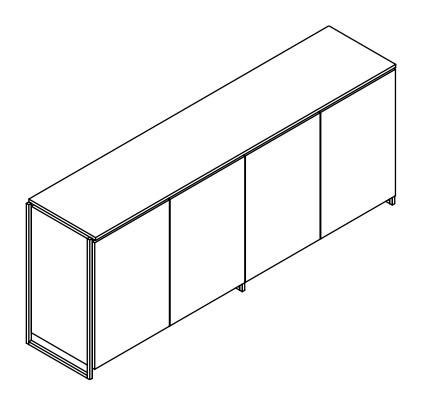


with the sideboard placed on its feet position the top and fix from inside with item B $\times\,6$

assembly stage 6



place and fix glass in place with supports pre-fitted to the carcass interior.





sales@gillmore.co.uk www.gillmore.co.uk