# **Federico**

## Side Table

Model numbers 118-578/79/80/81/82/83

W430 H515 D400

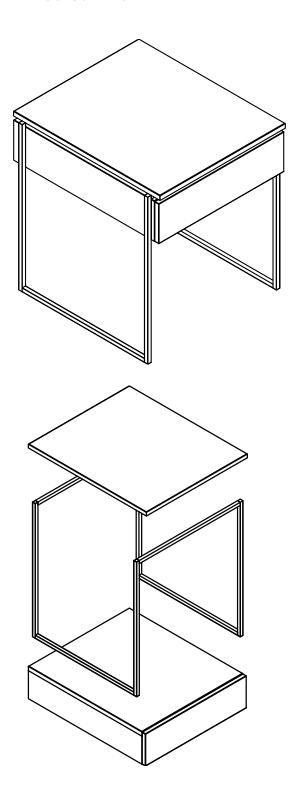






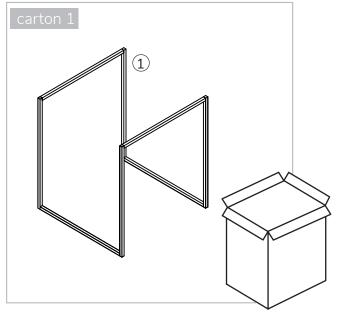


30-60 mins

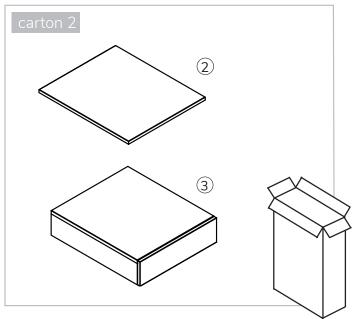


#### items

#### total cartons = 2



Carton 1 (cube shaped) = assembled frame CODE 118-128/29/30



Carton 2 (flat square shaped) = drawer carcass and cabinet top CODE 118-126/27

#### hardware



Item  $A = M6*20 \times 4$  (4 pieces in carton 2)

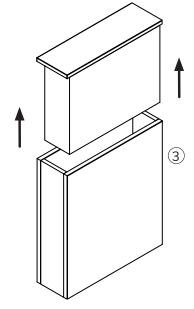


Item  $C = M6*35 \times 4$  (4 pieces in carton 2)



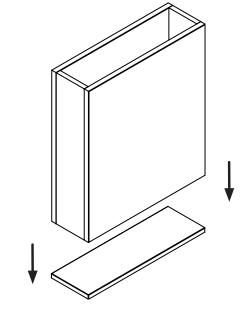
Item B = 4mm allan key  $\times$  1

#### assembly stage 1



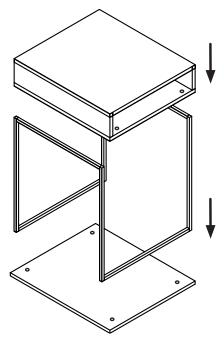
Remove drawer by pressing (in opposite directions) the small plastic lever on each runner.

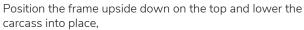
#### assembly stage 2

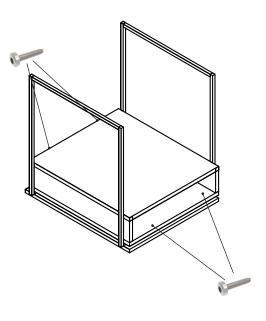


Gently press the back panel from inside the carcass to release.

#### assembly stage 3

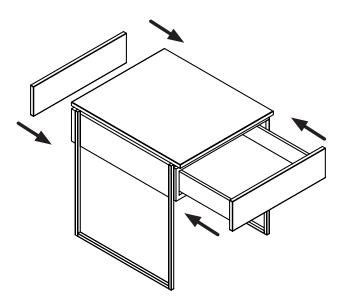






Secure the top and carcass to the frame using the bolts provided.

### assembly stage 4



Press the back panel into its original position and securely engage the drawer back onto its runners

